


SCS220KE2 SiC Schottky Barrier Diode

V _R	1200V
I _F	10A/20A*
Q _C	34nC(Per leg)
	*(Per leg / Both legs)

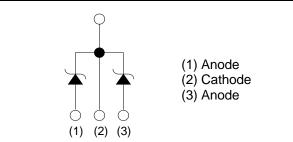
Features

- 1) Shorter recovery time
- 2) Reduced temperature dependence
- 3) High-speed switching possible

Outline



●Inner circuit



Packaging specifications

Packaging	Tube
Reel size (mm)	-
Tape width (mm)	-
Basic ordering unit (pcs)	30
Packing code	С
Marking	SCS220KE2
	Reel size (mm) Tape width (mm) Basic ordering unit (pcs) Packing code

Construction

Silicon carbide epitaxial planer type

•Absolute maximum ratings (Tj = 25°C)

Parameter	Symbol	Value	Unit	
Reverse voltage (repetitive peak)	V _{RM}	1200	V	
Reverse voltage (DC)	V _R	1200	V	
Continuous forward current ^{*7}	١ _F	10/20* ¹	А	
		44/88* ²	А	
Surge no repetitive forward current ^{*7}	I _{FSM}	170/340* ³	А	
		33/66*4	А	
Repetitive peak forward current ^{*7}	I _{FRM}	43/89* ⁵	А	
Total power disspation ^{*7}	P _D	130/280* ⁶	W	
Junction temperature	Tj	175	°C	
Range of storage temperature	Tstg	-55 to +175	°C	

*1 Tc=143°C/Tc=144°C *2 PW=8.3ms sinusoidal, Tj=25°C *3 PW=10µs square, Tj=25°C

*4 PW=8.3ms sinusoidal, Tj=150°C *5 Tc=100°C, Tj=150°C, Duty cycle=10%

*6 Tc=25°C *7 Per leg / Both legs

•Electrical characteristics (Tj = 25°C) (Per leg)

Parameter	Symbol	Conditions	Values			Lincit
			Min.	Тур.	Max.	Unit
DC blocking voltage	V_{DC}	I _R =0.2mA	1200	-	-	V
	V _F	I _F =10A,Tj=25°C	-	1.4	1.6	V
Forward voltage		I _F =10A,Tj=150°C	-	1.8	-	V
		I _F =10A,Tj=175°C	-	1.9	-	V
Reverse current	I _R	V _R =1200V,Tj=25°C	-	10	200	μA
		V _R =1200V,Tj=150°C	-	80	-	μA
		V _R =1200V,Tj=175°C	-	130	-	μA
Total capacitance	С	V _R =1V,f=1MHz	-	550	-	pF
		V _R =800V,f=1MHz	-	42	-	pF
Total capacitive charge	Qc	V _R =800V,di/dt=500A/μs	-	34	-	nC
Switching time	tc	V _R =800V,di/dt=500A/μs	-	15	-	ns

•Thermal characteristics

Parameter	Symbol	Conditions	Values			Unit
			Min.	Тур.	Max.	Onit
Thermal resistance	R _{th(j-c)}	Per Leg	-	0.9	1.1	°C/W
		Both Legs	-	0.45	0.53	°C/W

•Electrical characteristic curves

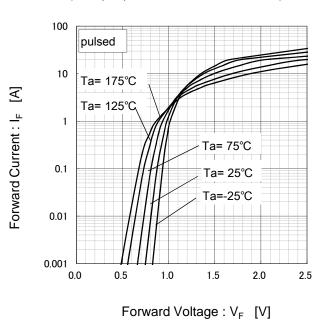
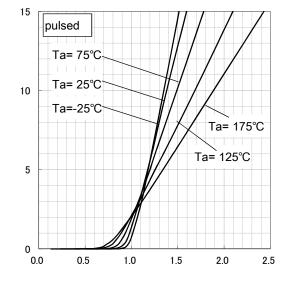
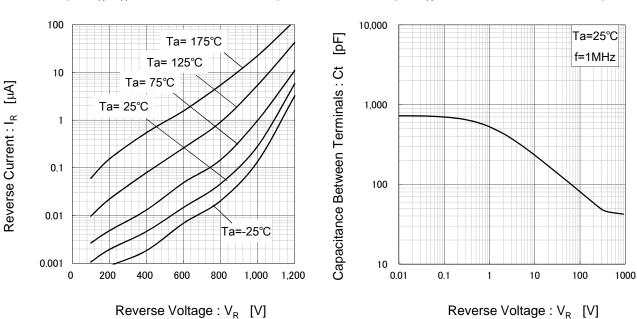


Fig.1 V_F - I_F Characteristics (Per leg)

Fig.2 V_F - I_F Characteristics (Per leg)



Forward Voltage : V_F [V]

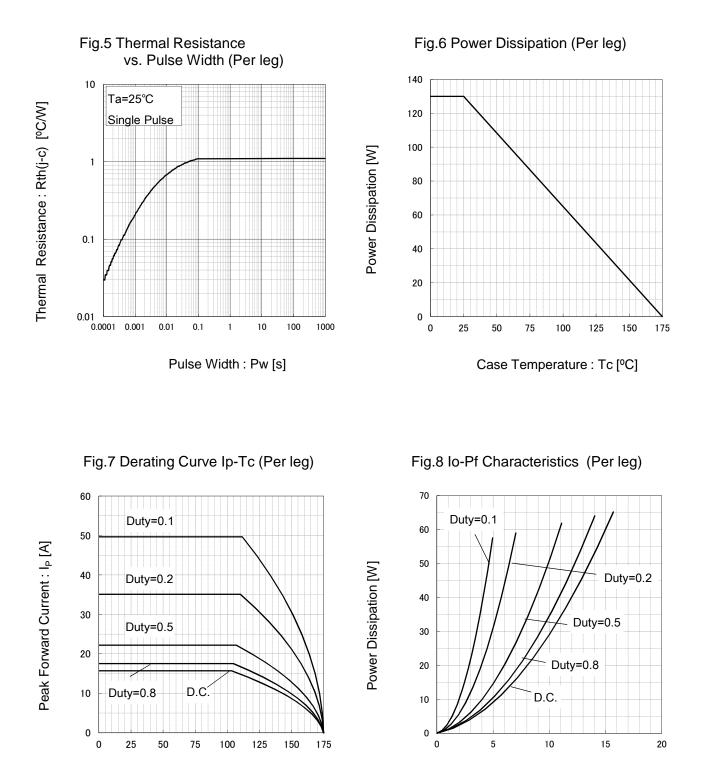


Forward Current : I_F [A]

Fig.3 V_R - I_R Characteristics (Per leg)

Fig.4 V_R -Ct Characteristics (Per leg)

•Electrical characteristic curves



Average Rectified Forward Current : Io [A]

Case Temperature : Tc [°C]

	Notes
1)	The information contained herein is subject to change without notice.
2)	Before you use our Products, please contact our sales representative and verify the latest specifications :
3)	Although ROHM is continuously working to improve product reliability and quality, semicon ductors can break down and malfunction due to various factors. Therefore, in order to prevent personal injury or fire arising from failure, please take safety measures such as complying with the derating characteristics, implementing redundant and fire prevention designs, and utilizing backups and fail-safe procedures. ROHM shall have no responsibility for any damages arising out of the use of our Poducts beyond the rating specified by ROHM.
4)	Examples of application circuits, circuit constants and any other information contained herein are provided only to illustrate the standard usage and operations of the Products. The periphera conditions must be taken into account when designing circuits for mass production.
5)	The technical information specified herein is intended only to show the typical functions of an examples of application circuits for the Products. ROHM does not grant you, explicitly or implicitly any license to use or exercise intellectual property or other rights held by ROHM or any othe parties. ROHM shall have no responsibility whatsoever for any dispute arising out of the use or such technical information.
6)	The Products specified in this document are not designed to be radiation tolerant.
7)	For use of our Products in applications requiring a high degree of reliability (as exemplified below), please contact and consult with a ROHM representative : transportation equipment (i.e cars, ships, trains), primary communication equipment, traffic lights, fire/crime prevention, safety equipment, medical systems, and power transmission systems.
8)	Do not use our Products in applications requiring extremely high reliability, such as aerospace equipment, nuclear power control systems, and submarine repeaters.
9)	ROHM shall have no responsibility for any damages or injury arising from non-compliance with the recommended usage conditions and specifications contained herein.
10)	ROHM has used reasonable care to ensur the accuracy of the information contained in this document. However, ROHM does not warrants that such information is error-free, and ROHM shall have no responsibility for any damages arising from any inaccuracy or misprint of such information.
11)	Please use the Products in accordance with any applicable environmental laws and regulations such as the RoHS Directive. For more details, including RoHS compatibility, please contact a ROHM sales office. ROHM shall have no responsibility for any damages or losses resulting non-compliance with any applicable laws or regulations.
12)	When providing our Products and technologies contained in this document to other countries you must abide by the procedures and provisions stipulated in all applicable export laws and regulations, including without limitation the US Export Administration Regulations and the Foreign Exchange and Foreign Trade Act.
13)	This document, in part or in whole, may not be reprinted or reproduced without prior consent or ROHM.



Thank you for your accessing to ROHM product informations. More detail product informations and catalogs are available, please contact us.

ROHM Customer Support System

http://www.rohm.com/contact/

General Precaution

- 1. Before you use our Products, you are requested to care fully read this document and fully understand its contents. ROHM shall not be in an y way responsible or liable for failure, malfunction or accident arising from the use of a ny ROHM's Products against warning, caution or note contained in this document.
- 2. All information contained in this docume nt is current as of the issuing date and subject to change without any prior notice. Before purchasing or using ROHM's Products, please confirm the latest information with a ROHM sale s representative.
- 3. The information contained in this document is provided on an "as is" basis and ROHM does not warrant that all information contained in this document is accurate an d/or error-free. ROHM shall not be in an y way responsible or liable for any damages, expenses or losses incurred by you or third parties resulting from inaccuracy or errors of or concerning such information.